155 Westbourne Street

BH2022/00280

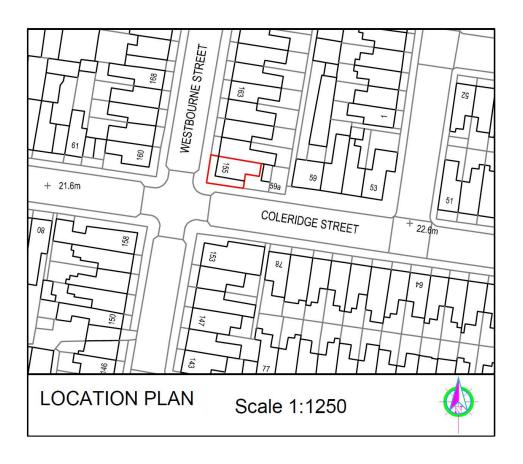


Application Description

Erection of single storey side extension and re-location of compressor units.



Site Location Plan





Aerial photo(s) of site





3D Aerial photo of site






Street photos of site





From Westbourne Street

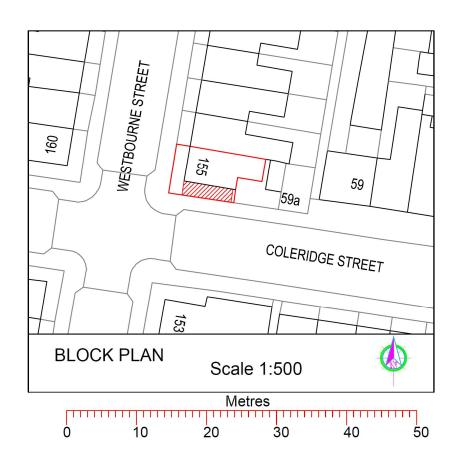
Street photo of site





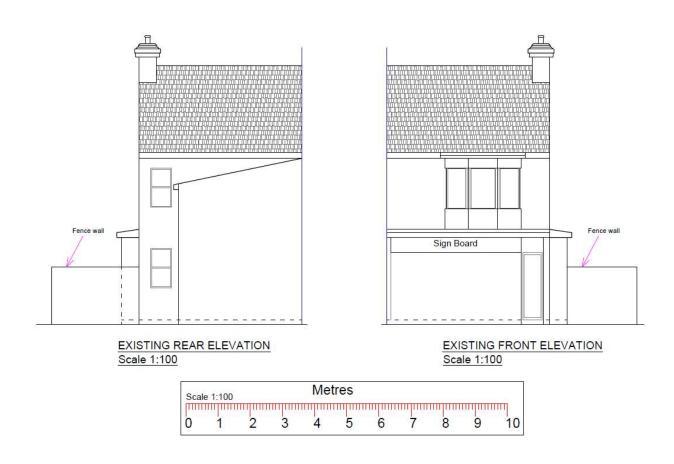
From Coleridge Street

Existing Block Plan



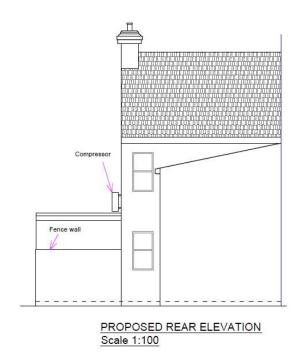


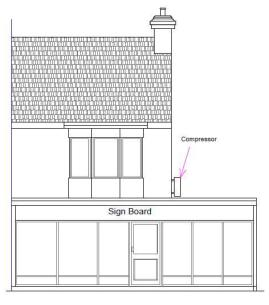
Existing Elevations






Proposed Elevations





PROPOSED FRONT ELEVATION
Scale 1:100





Key Considerations in the

Application

- Visual Impact
- Impact on Amenities of Neighbouring Properties



Conclusion and Planning Balance

- Resulting building line would continue that of existing and adjacent sites;
- Would be in keeping with street;
- Small extension no harmful impact on neighbours
- No additional impact from compressors
- Recommend: Approval

